
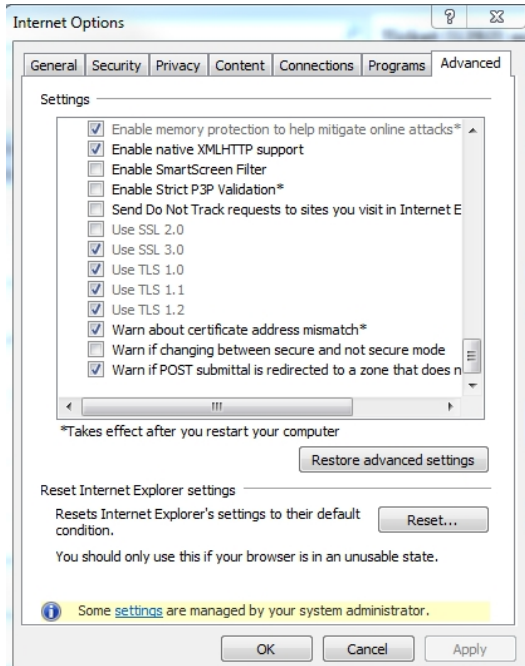


## Web Browser TLS 1.2 requirements for Online Payments

Microsoft (Windows) Browsers:

- All Edge browser versions and Internet Explorer version 11 support TLS 1.2
- Internet Explorer versions 9 and 10 must enable TLS 1.2 (see steps below)
  1. Click gear  in upper right corner then Internet Options
  2. Check Use TLS 1.2 under Settings in the Advanced Tab then click Apply and OK buttons



Google Chrome Browser:

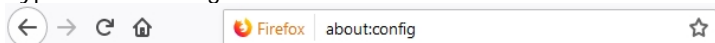
- Chrome versions 30 and above support TLS 1.2

Apple Safari (Mac) Browser:

- Safari version 7 and above

Mozilla Firefox Browser:

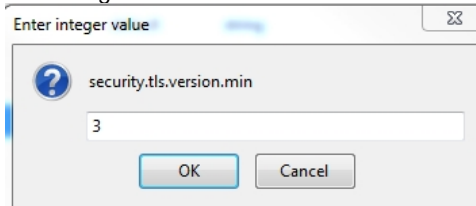
- Firefox versions 27 and above support TLS 1.2
- Firefox versions 24 through 26 must enable TLS 1.2 (see steps below)
  1. Type about:config in the Firefox address bar



2. Search for tls then double click security.tls.version.min



3. Set Integer Value to 3 then click OK button



## Mobile (Cell phone, tablet) Browsers

### Google (Android) Browser:

- Google versions 5 and above support TLS 1.2
- Google versions 4.1 through 4.4 must enable TLS 1.2

### Apple (iOS) Safari Mobile Browser:

- Safari Mobile versions 6 and above (iOS 7 and above) support TLS 1.2

### Microsoft Internet Explorer Mobile Browser:

- Internet Explorer Mobile version 11 and above (Windows phone 8.1 and above) support TLS 1.2
- Internet Explorer Mobile version 10 (Windows phone 8) must enable TLS 1.2